
# **D6N**Track-Type Tractor





Liigiiie			
Engine Model	Cat <sup>®</sup> C6.6 ACERT™		
Emissions	U.S. Tier 4 Interim/EU Stage IIIE		
Gross Power – SAE J1995	132 kW	177 hp	
Engine Power – ISO 14396	129 kW	173 hp	
Engine Power – ISO 14396 (DIN)		175.3 hp	
Net Power – SAE J1349	110.4 kW	148 hp	

Linginie (Continueu)			
Net Power – ISO 9249	112 kW	150 hp	
Net Power – ISO 9249 (DIN)		152 hp	
Net Power – EU 80/1269/EEC	112 kW	150 hp	
Weights			
Operating Weight – XL	16 507 kg	36,392 lb	
Operating Weight – LGP	18 096 kg	39,895 lb	

#### **D6N Features**

#### **Powerful Productivity**

Standard electro-hydraulic controls help improve precision and response. Dedicated hydraulics, differential steering and machine control systems aid overall productivity. Features like the Eco Modes and Auto Engine Speed Control help reduce overall fuel use.

#### **Operator Station**

Ease of operation, cab comfort and layout help keep operators focused and more productive.

#### **Engine and Emissions Technology**

Cat engine and aftertreatment solutions meet EPA/ARB U.S. Tier 4 Interim, EU Stage IIIB and MLIT (Step 4) emission standards.

#### **Integrated Technologies**

AccuGrade™ Ready Option feature means easy installation of the performance enhancing Cat AccuGrade™ system. Cat Product Link helps maximize utilization and control costs.

#### **Serviceability and Customer Support**

Ease of service, Cat dealer expertise and machine rebuild capability help to reduce overall owning and operating costs.

#### **Contents**

Operator Station	3
Engine	3
Emissions Technology	4
Powertrain	5
Implement and Steering Controls	6
Integrated Technologies	7
Cooling System	8
Undercarriage	9
Work Tools	10
Rear Implements	11
Sustainability	12
Value Packages	13
Serviceability and Customer Support	14
D6N Track-Type Tractor Specifications	15
D6N Standard Equipment	18
D6N Optional Equipment	19



The D6N has earned reputation of being the machine that can be trusted to perform. It keeps material moving with the reliability, durability and comfort you expect from Cat® machines. It is engineered to excel on the most demanding worksites and in every job – from production dozing to fine grading.

The new D6N not only combines this proven reliability with technologies reducing emissions. It further improves fuel efficiency and productivity, all the more when equipped with the latest technologies for which it is an excellent platform.

Today's D6N is the best choice for customers in need of a versatile, easily transportable machine to do the job and help them meet their business objectives at a lower cost.

### **Operator Station**

Designed for comfort, safety and high productivity



An isolation-mounted pressurized cab reduces dust entry, noise and vibration. Large glass panels provide excellent visibility. Intermittent wipers maximize visibility in poor weather conditions. Heating and air conditioning controls are conveniently located. Temperature control is automatic.

Updated dash and instrumentation streamline the display in a format that is more common across the Cat tractor line and keep the operator aware of any important information in his own language. Brightness and contrasts can be adjusted.

Fully adjustable, the air suspended seat includes bolsters to restrain side-to-side movement and steep slope footpads ensure a comfortable position when working on slopes.

The cab is pre-wired for a radio and includes two speakers, an antenna and a radio mount. A 10-Amp, 12-volt power converter provides supplemental power for cellular phones or two way radios. The cab also features convenient storage compartments, a cup and coat holder.

# Engine Power and reliability


The D6N features a Cat C6.6 ACERT™ engine and a Cat Clean Emission Module to deliver the performance that customers demand, while meeting U.S. Tier 4 Interim, EU Stage IIIB and Japan MLIT Step 4 emission standards.

The Cat C6.6 is an in-line configured engine. The ACERT Technology features advanced electronic control, precision fuel delivery, refined air management and aftertreatment technologies. The system is optimized based on engine size, the type of application and the geographic location in which it will work. To assure that our Tier 4 Interim technology will meet our customers expectations for reliable trouble-free service, we subjected these products to over one million operating hours of test and validation before sale of the first Tier 4 Interim machine.



### **Emissions Technology**

Reliable and transparent integrated solutions









#### **Cat NOx Reduction System**

The Cat NOx Reduction System captures and cools a small quantity of exhaust gas, then routes it into the combustion chamber where it drives down combustion temperatures and reduces NOx emissions.

#### **Aftertreatment Technologies**

Cat aftertreatment components have been designed to match application needs. System components include a Diesel Oxidation Catalyst (DOC), which uses a chemical process to convert regulated emissions in the exhaust system, and a Diesel Particulate Filter (DPF) that traps and removes soot until burnt off through regeneration. The DOC and DPF are contained in the Clean Emissions Module (CEM) that protects the components and simplifies maintenance. The CEM will control if regeneration needs to occur and soot level is monitored through the display. The aftertreatment is designed to remove particulate matter from the exhaust without the need for operator intervention or work cycle interruption.

#### **Cat Low Temperature Regeneration System**

The low temperature Passive Regeneration system works transparently, without any interaction needed from the operator. Under most conditions, engine exhaust will remove soot through passive regeneration. If supplemental regeneration is needed, the system will automatically activate the exhaust back pressure valve to supplement regeneration. This will result in burning off soot in the DPF.

The Cat Low Temperature Passive Regeneration System allows fast and accurate control of regeneration independent of engine exhaust temperatures, even in case of low load application or cold ambient temperatures.

**Engine Idle Shutdown Timer** – This option (when activated by the operator) shuts down the engine after the machine has been idling for a pre-set period of time.

**Automatic Engine Speed Control (AESC)** – It reduces engine speed when the machine is not under load for more than five seconds, which can help reduce fuel consumption significantly depending on the application.



### **Powertrain**

#### Efficient, smooth and responsive power

The power shift transmission and differential steering work in tandem with the engine to deliver the power, productive performance and reliability expected from Cat track-type tractors.

#### **High Efficiency Torque Divider**

The torque divider acts as a hydrodynamic component between the engine and transmission to provide high multiplication of torque and attain the best combination of operating efficiency and driveline reliability.

#### **Differential Steering System**

Differential steering maintains full power to both tracks to provide best-in-class turning with a loaded blade. When one track speeds up, the other slows down an equal amount. Maneuverability is improved, as well as cycle times in some applications.

#### Multi Velocity Program (MVP)

Maximize your production and fuel efficiency with this exclusive feature, which let you choose from different engine speed ranges to best match your applications and ground conditions.

#### **ECO Modes**

Standard Eco Modes (when activated) automatically reduce engine speed and are suited for light to medium loaded applications. Operators can select either the "reverse only" or the "forward and reverse" mode. Eco Modes can help save up to 25% of fuel depending on the application.

### **Implement and Steering Controls**

Ergonomically designed for ease of operation







All controls are electro-hydraulic, which means precision and maneuverability. They are ergonomically designed for easy intuitive, comfortable and low effort operation. Blade response can be adjusted through the operator profile in the display.

#### Steering and Transmission Controls: All in One Hand

Differential steering controls give the maneuverability and precision needed in close areas or around structures. The single handle controls the direction (FNR switch) and degree of turns, forward-reverse shifting and gear selection.

The thumb roller shifts the electronically controlled transmission and its Ground Speed Adjustment function enables precise speed control. The Speed Recall function allows you to easily save and recall the speed (forward) you want to operate with.

#### **Dozer and Rear Attachment Control Levers**

- **Dozer Control Joystick.** The lever allows six-way control of the VPAT blade and the thumb rocker adjusts the blade angle. Standard electro-hydraulic control means simplified installation of the AccuGrade™ system.
- Integrated Ripper/Winch Lever. Rear attachments are controlled by the same lever and controls can be pre-configured for a ripper, a winch or both of them.

#### Throttle Rocker Switch

Press the Throttle Rocker switch, it will adjust the engine speed to high or low idle. Press and hold until desired engine speed is attained and then release, the machine will maintain this new chosen speed.

#### Implement/Work Tool Lock-Out Switch

Lock-out feature prevents inadvertent operation of hydraulic work tool attachments.

#### Auto-Shift/Auto-Kickdown Switch

The Auto-Shift function allows a pre-selection of four forward and reverse speed settings that will occur automatically for easy, efficient directional changes. Auto-kickdown allows the transmission to automatically downshift when significant load increases are detected, maximizing your productivity.





### **Integrated Technologies**

Solutions to make work easier and more efficient

#### **AccuGrade Ready Option**

The AccuGrade Ready Option (ARO) provides the pre-assembly that is required to make the AccuGrade machine control and guidance system installation quick and easy, ready to plug and play. The display support has been redesigned and makes the installation or removal of the display easier, thanks to two latches on the top of it.

#### **AccuGrade**

AccuGrade is a dealer installed machine control and guidance system which enables operators to cut and fill to grade with increased accuracy, minimizing the need for traditional stakes and grade checkers.

AccuGrade uses advanced Laser, Global Navigation Satellite System (GNSS) and/or Universal Tracking Station (UTS) technology, machine-mounted components and off-board hardware. This state-of-the-art machine control system provides precise elevation information on an in-cab display to achieve accurate blade positioning. By displaying real-time cut/fill information in the cab, operators can improve their efficiency and get to grade faster with fewer passes than ever before. The AccuGrade System significantly improves the productivity and accuracy of grading equipment – by as much as 50 percent over conventional methods.

#### **Rough Grade**

The D6N AccuGrade now includes the Rough Grade function; it allows the operator to control the tilt manually as long as the blade center is above design, while the AccuGrade system controls the blade height. When the blade center reaches the grade, an auto-lift control prevents the blade from going further down. This can increase your performance when operating manually.

#### **Cat Product Link**

Remote monitoring with Product Link improves overall fleet-management effectiveness. Product Link is deeply integrated into machine systems. Events and diagnostic codes, as well as hours, fuel, idle time and other detailed information are transmitted to a secure web based application, VisionLink<sup>TM</sup>. VisionLink includes powerful tools to convey information to users and dealers, including mapping, working and idle time, fuel level and more.

### **Cooling System**

Durable and efficient



The engine radiator, Air To Air After Cooler (ATAAC), and hydraulic oil cooler are packaged in a single plane. Aluminum bar plate construction provides durability and allows for higher heat transfer and superior corrosion resistance. The standard cores feature 8.9 fins per inch (6.5 fins per inch for the Waste Handling Arrangement) to allow debris to pass through and reduce plugging concerns.

The engine mounted demand fan provides engine cooling capability that is matched to the ambient conditions. Fan speed is adapted to the cooling load and reduced when it is not needed to save fuel.

An optional manual reversible fan allows fan blades to be reversed manually to get opposite cooling air flow when ambient temperature is low.

A sand blast grid can be located between radiator and fan and protects radiator from abrasive materials and debris.

The new engine air filter strategy includes a cyclone precleaner that can be cleaned up several times simply with pressurized air.

The air conditioner is mounted at the rear of the cab for optimum ambient capability.



### **Undercarriage**

Robustness and Performance

The D6N features the elevated sprocket design that isolates final drives, axles, and steering components from harsh impacts. The modular design aids to reduce maintenance costs. A variety of undercarriage configurations and track shoe designs help optimize performance.

#### SystemOne™ Undercarriage

SystemOne can help reduce owning and operating costs in many applications. Lifetime sealed and lubricated cartridges eliminate bushing turns and sprockets require no replacement during the life of the chain. All SystemOne undercarriage components are designed to work and wear as a system for longer track life.

#### **Heavy Duty Undercarriage**

Heavy duty undercarriage is well-suited to aggressive applications like land clearing, side-slopes, or working in rocky or uneven terrain. Components are designed for extended wear life in abrasive conditions and high impact applications.

#### **XL, LGP and XL Fine Grading Versions**

The XL version performs well in applications with firm to soft underfoot conditions. The LGP undercarriage is designed for soft and swampy conditions. The XL Fine Grading version combines the LGP roller frame length with XL shoes for finish grading applications. All machines now have a stiffer equalizer bar, which enhances finish grading capabilities.

### **Work Tools**

Equipped for the job





#### **Load Sensing Hydraulics**

Field-proven, load-sensing hydraulics respond to operating requirements by automatically and continually adjusting hydraulic power to maximize work tool efficiency.

#### **Bulldozer and Blade Design**

The D6N features a new large spherical linkage bearing for an easier blade removal. Linkage bearings are designed for the life of the machine.

VPAT blades now come AccuGrade Ready from factory with mounted brackets for AccuGrade receivers. AccuGrade angle sensor are better protected in the new centered position. Strong design allows Cat blades to stand up to the most severe applications.

#### Variable Pitch Angle Tilt (VPAT) Blade

This blade allows the operator to adjust the blade lift, angle and tilt simultaneously, using the same control. The blade pitch can also be adjusted, which can help increase productivity. Changing the blade pitch angle is now easier with the new pitch system.

The versatility of the VPAT blade gives the D6N the ability to take on a variety of applications and material conditions, such as finish grading, spreading material or backfilling. Full track coverage can be achieved in one pass.

#### **VPAT Foldable Blade**

Designed to facilitate transportation without blade removal, foldable blades reduce the overall shipping width. The blade can be easily folded without the need for tools, and its design has been improved to make the folding process easier and quicker, with only one pin left to remove.

#### **Semi-Universal (SU) Blades** (for XL versions only)

This blade is built for tough applications where penetration and capacity are important. L-shaped push arms bring the blade closer to the machine, providing excellent maneuverability, balance and stability. When end bits are removed, the blade width reduces to 3 m (9.8 ft) to allow easier transportation.



# Rear Implements Increased versatility

#### **Multi-Shank Ripper**

Parallelogram linkage design allows for better penetration and maneuverability in tight working areas.

#### Winch

For improved winch availability and configuration flexibility, dealers may order the D6N with a factory installed winch preparation package to allow the winch to be easily installed in the field. A single lever control actuates both clutch and brake functions to help improve operator efficiency. See your Cat dealer for available winch options.

A dual control package is also available for machines that can be fitted either with a ripper or a winch.

#### **Drawbar**

The D6N can be equipped with a drawbar for retrieving other equipment or pulling work tools such as discs, compactors, or chopper wheels.

### **Sustainability**

Thinking generations ahead



The Cat D6N is designed to benefit your business, and reduce emissions.

- Meets U.S. Tier 4 Interim, EU Stage IIIB and Japan MLIT Step 4.
- Fuel efficient engine, and features like the new Eco Modes Reverse and Forward/Reverse, Auto Engine Speed Control and the viscous clutch demand fan, help decrease overall fuel consumption.
- Technologies like AccuGrade and Product Link help improve overall efficiency, save fuel and fluids, as well as wear and tear on equipment.
- The D6N can be run on Biodiesels (20% maximum, mixed with Ultra Low Sulfur Diesel Fuel) without reducing the life of the system. Biodegradable hydraulic oil is also available.
- Standard ecology drains provide an environmentally safer method to drain fluids from major components.
- Great visibility, grab handles, steps, remote pressure ports accessible from ground level help enhance job site safety.
- Major components are built to be rebuilt, eliminating waste and saving customers money by giving the machine and/or major components a second – and even third – life.



### **Value Packages**

Get more for less.

#### **Feature Packages**

**Ripper or Winch Ready Packages** – Includes hydraulics, wiring and controls that are necessary to install a ripper or a winch to increase flexibility and reduce downtime.

**Dual Control Ready Package** – Offers versatility for customers who want to use a ripper and a winch on the same machine. Includes a common lever for both attachments and the necessary hydraulics to make installation easier.

**Maintenance Package** – Includes fast fuel and high speed oil change capability.

#### **Application packages**

**Various Heavy Duty Guard Packages** – Several guard packages are available. Contact your Cat dealer for more information on these packages.

**Forestry Package** – This package includes several heavy duty guards for land clearing and forestry applications. Extensive Guarding helps protect critical machine components. A debris resistant cooling system helps reduce plugging and extend service life.

**Waste Handling Package** – Recommended for Landfill applications, it includes several Heavy Duty guards, protections and special final drive / Idler seal guards. They help keep damaging wires or debris out of the final drive and idler seals.

**Improved Cold Weather Package** – The standard machine includes glow plugs allowing a properly maintained engine to start at minus 18° C (0° F) with standard oil. The cold weather package includes ether starting aid, heavy duty batteries and 120V/240V jacket water heater that can bear temperatures below 18° C (0° F) with cold fluids at sea level. An optional electrical heated and insulated breather canister with a special coolant can bear  $-50^{\circ}$  C (58° F).

Contact custom products for waste handling, forestry and other specific application requirements.

### **Serviceability and Customer Support**

When uptime counts









#### **Accessible, Quick and Easy Maintenance**

Hinged engine doors provide easy access to grouped maintenance points. The engine air filter can be easily removed for inspection. A standard electric priming pump reduces efforts and time to prime the system. Service doors on the rear provide easy access to grouped pressure taps for quick testing of the Hydraulic system. A grease gun holder is located on the rear compartment.

#### **Secured Maintenance**

Steps and handles make climbing on and off the tractor easy and safe. Anti-slip surfaces are located on every needed surface for more safety while moving on the machine.

Operator Presence Detection strategy and work tools lock-out provide additional protection by preventing unintentional movements that could make the machine move.

#### **Maintenance Monitoring**

Diagnostic connectors allow Cat dealers to quickly troubleshoot the machine. The flexible monitoring system offers more diagnostic capabilities like the engine oil low level. These features are blacked up by the Product Link.

#### **Robust, Convenient and Modular Design**

Components are designed to be robust with structures reducing stress concentration and interferences. The modular design allows them to be easily removed without removing others. This means less service time.

#### **Renowned Cat Dealer Support**

From helping you choose the right machine to knowledgeable ongoing support, Cat dealers provide the best in sales and service. Manage costs with preventive maintenance programs like Scheduled Oil Sampling (S·O·S<sup>SM</sup>) analysis, and guaranteed maintenance contracts. Stay productive with best-in-class parts availability. Cat dealers can even help you with operator training to help boost your profits. And when it's time for machine replacement, your Cat dealer can help you save even more with Genuine Cat Remanufactured parts. Receive the same warranty and reliability as new products at cost savings of 40 to 70 percent for powertrain and hydraulic components.

#### **D6N Track-Type Tractor Specifications**

Engine			
Engine Model	Cat® C6.6	ACERT™	
Emissions	U.S. Tier 4 Interim, EU Stage IIIB, Japan MLIT Step 4		
Gross Power – SAE J1995	132 kW	177 hp	
Engine Power – ISO 14396	129 kW	173 hp	
Engine Power – ISO 14396 (DIN)		175.3 hp	
Net Power - ISO 9249	112 kW	150 hp	
Net Power - ISO 9249 (DIN)		152 hp	
Net Power - SAE J1349	110.4 kW	148 hp	
Net Power – EU 80/1269/EEC	112 kW	150 hp	
Engine Speed 1,850 rpm – Net Powe	116.8 kW	156.6 hp	
Bore	105 mm	4.13 in	
Stroke	127 mm	4.99 in	
Displacement	6.6 L	402.75 in <sup>3</sup>	

- Engine Ratings at 2,200 rpm.
- Net power advertised is the power available at the engine flywheel when the engine is equipped with the air cleaner, muffler, alternator, A/C compressor at full load, cooling fan at max speed.
- No derating required up to 3000 m (9,840 ft) altitude, beyond 3000 m (9,840 ft) automatic derating occurs.

Transmission		
1.5 Forward	3.1 km/h	1.93 mph
2.0 Forward	4.6 km/h	2.86 mph
2.5 Forward	5.7 km/h	3.54 mph
3.0 Forward	7.5 km/h	4.66 mph
3.5 Forward	10 km/h	6.21 mph
1.5 Reverse	3.1 km/h	1.93 mph
2.0 Reverse	5.1 km/h	3.17 mph
2.5 Reverse*	6.4 km/h	4 mph
3.0 Reverse*	8.5 km/h	5.28 mph
3.5 Reverse*	11.6 km/h	7.21 mph
1.5 Forward – Drawbar Pull	320 kN	71,939 lb
2.5 Forward*  – Drawbar Pull	175 kN	39,341.6 lb
3.5 Forward*  – Drawbar Pull	97 kN	21,806.5 lb

<sup>\*</sup> Eco Modes disabled. With Eco Modes enabled, speed settings will change.

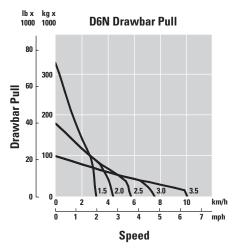
Service Refill Capacities					
Fuel Tank	299 L	79 gal			
Cooling System	40 L	10.56 gal			
Final Drives (each)	8.5 L	2.25 gal			
Hydraulic Tank	29.5 L	7.79 gal			
Weights					
Weight*	1276.5 kg	2,814 lb			
Operating Weight – XL	16 507 kg	36,392 lb			
Operating Weight – LGP	18 096 kg	39,895 lb			
Shipping Weight - XL	16 149 kg	35,602 lb			
Shipping Weight – LGP	17 594 kg	38,788 lb			
XL VPAT Blade	1062 kg	2,341 lb			
LGP VPAT Blade	1234 kg	2,720 lb			
XL VPAT Foldable	1253 kg	2,762 lb			
LGP VPAT Foldable	1491 kg	3,287 lb			
XL SU Blade	2600 kg	5,732 lb			
XL VPAT Landfill	1321 kg	2,912 lb			
LGP VPAT Landfill	1436 kg	3,166 lb			
Multi-shank Ripper (with 3 shanks)	1562 kg	3,444 lb			
Winch PA55	See value and note, next page				

Carries Defill Conscition

- Operating Weight: Includes EROPS, A/C, lights VPAT dozer, transmission, drawbar, engine enclosure, 3-valve hydraulics, 100% fuel, and Cat Comfort Series Air Suspension Seat and operator.
- Shipping Weight: Includes EROPS, A/C, lights VPAT dozer, transmission, drawbar, engine enclosure, 3-valve hydraulics, 5% fuel, and Cat Comfort Series Air Suspension Seat.
- \* Weight: Includes pump, operator controls, oil, mounting brackets and spacers.

Undercarriage		
Width of Shoe – XL	610 mm	24.01 in
Width of Shoe - LGP	840 mm	33.07 in
Shoes/Side – XL	40	
Shoes/Side – LGP	46	
Grouser Height – XL	66 mm	2.6 in
Grouser Height – LGP	57 mm	2.2 in
Track Gauge – XL	1890 mm	74.4 in
Track Gauge – LGP	2160 mm	85.03 in
Track on Ground - XL	2611 mm	102.8 in
Track on Ground - LGP	3113 mm	122.56 in
Ground Contact Area – XL	3.18 m <sup>2</sup>	4,929 in <sup>2</sup>
Ground Contact Area – LGP	5.23 m <sup>2</sup>	8,107 in <sup>2</sup>
Ground Pressure – XL	52.3 kPa	7.59 psi
Ground Pressure – LPG	34.4 kPa	7.63 psi
Track Rollers/Side - XL	7	
Track Rollers/Side - LGP	8	

#### **Drawbar Pull**



The direct injection electronic fuel system provides a controlled fuel delivery increase as the engine lugs back from rated speed. This results in increased horsepower below rated power. A combination of increased torque rise and maximum horsepower improves response, provides greater drawbar pull and faster dozing cycles.

#### **D6N Track-Type Tractor Specifications**

Blades		
Blade Type	VPAT, SU	
XL VPAT-	3.18 m <sup>3</sup>	4.16 yd <sup>3</sup>
Blade Capacity		
LGP VPAT-	$3.16 \text{ m}^3$	4.13 yd <sup>3</sup>
Blade Capacity		
LGP Foldable	3.16 m <sup>3</sup>	4.13 yd <sup>3</sup>
Blade Capacity		
XL SU –	4.28 m <sup>3</sup>	5.6 yd <sup>3</sup>
Blade Capacity		
XL VPAT –	3272 mm	10 ft 9 in
Blade Width		
LGP VPAT –	4080 mm	13 ft 5 in
Blade Width		
XL Foldable	4080 mm	13 ft 5 in
Blade Width		
XL SU –	3154 mm	10 ft 4 in
Blade Width		
XL SU – Narrow* Blade width	3000 mm	9 ft 10 in

<sup>\*</sup> For Europe only; Width is with end bits removed; Blade width with end bits is 3126 mm (10 ft).

Ripper			
Type	Fixed Parallelogram		
Pocket Spacing	1000 mm	3 ft 3.4 in	
Shank Gauge	2 m	6 ft 7 in	
Shank Section	73 mm × 1′ 2.9 in × 6.9		
Number of Pockets	3		
Overall Beam Width	2202 mm	86.7 in	
Beam Cross Section	216 mm × 2 8.5 in × 10.		
Maximum Clearance, Raised (Shank Tip)	622 mm	24.5 in	
Maximum Penetration Force - XL	51.6 kN	11,600 lbf	
Maximum Pry-out Force – XL	211.2 kN	47,480 lbf	
Maximum Penetration Force – LGP	43 kN	9,667 lbf	
Maximum Pry-out Force – LGP	170 kN	38,217 lbf	
Number of Pockets in Ripper Beam	3		
Maximum Penetration – XL	514 mm	20.2 in	
Maximum Penetration – LGP	398 mm	15.6 in	
Each Additional Shank	78 kg	172 lb	
Weight: with 3 Shanks	1562 kg	3,444 lb	

Winch		
Winch Model	PA55	
Oil Capacity	74 L	19.55 gal
Winch and Bracket Length	1145 mm	45.1 in
Winch Case Width	975 mm	38.4 in
Drum Diameter	254 mm	10 in
Drum Width	315 mm	12.4 in
Flange Diameter	504 mm	19.8 in
Drum Capacity – 22 mm (0.88 in)	88 m	288 ft 9 in
Winch Drive	Mechanica	1
Control	Electric	
Overall Width	975 mm	38.4 in
Rope Diameter (recommended)	19 mm	0.75 in
Cable Ferrule Size	54 mm ×	2.13 in ×
$(O.D. \times Length)$	67 mm	2.63 in
Maximum Bare Drun	1	
Line Pull	31 388.5 kg	69,200 lb
Line Speed	44.8 m/min	147 ft/min
Maximum Full Drum		
Line Pull	23 539 kg	54,100 lb
Line Speed	78.3 m/min	257 ft/min

• Slow and standard speed winches are available.

#### ROPS/FOPS ROPS (Rollover Protective Structure) offered by Caterpillar for the machine

**Standards** 

Cab

SAE J1040-1994, ISO 3471:2008 and DLV criteria SAE J397B-2009, ISO 3164:1995. FOPS (Falling Object Protective Structure) meets ISO 3449-2005 Level II and DLV criteria SAE J397B-2009,

meets ROPS criteria

Brakes Brakes meet the standard ISO 10265:2008 and ISO 3449:2008

ISO 3164:1995.

Meets appropriate standards as listed in the following section

### Sound Information and Vibration Information

#### **Sound Level Information**

- The declared operator Equivalent Sound Pressure Level (Leq) is 83 dB(A) when "ANSI/SAE J1166 FEB2008" is used to measure the value for an enclosed cab. The measurement was conducted at 100% of the maximum engine cooling fan speed. This is a work cycle sound exposure level. The cab was properly installed and maintained. The test was conducted with the cab doors and the cab windows closed.
- Hearing protection may be needed when the machine is operated with an open operator station for extended periods or in a noisy environment. Hearing protection may be needed when the machine is operated with a cab that is not properly maintained, or when the doors and windows are open for extended periods or in a noisy environment.
- The declared average exterior sound pressure level is 83 dB(A) when the "SAE J88 FEB2006 Constant Speed Moving Test" procedure is used to measure the value for the standard machine. The measurement was conducted under the following conditions: distance of 15 m (49.2 ft) and "the machine moving forward in an intermediate gear ratio."

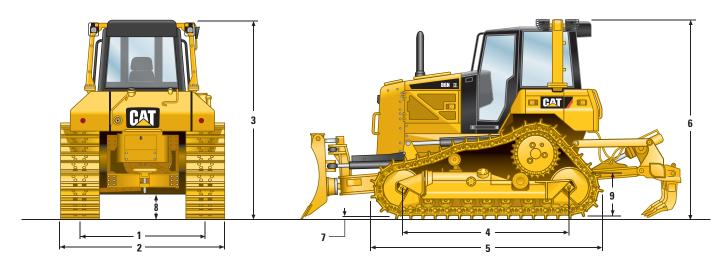
### Sound Level Information for Machines in European Union Countries and in Countries that Adopt the "EU Directives"

The information below applies to only the machine configurations that have the "CE" mark on the Product Identification Plate.

- The declared dynamic operator sound pressure level is 78 dB(A) when "ISO 6396:2008" is used to measure the value for an enclosed cab. The measurement was conducted at 100% of the maximum engine cooling fan speed. The sound level may vary at different engine cooling fan speeds. The cab was properly installed and maintained. The measurement was conducted with the cab doors and the cab windows closed.
- If equipped, the certification label 110 dB(A) is used to verify the environmental sound certification of the machine to the requirements of the European Union. The value that is listed on the label indicates the guaranteed exterior sound power level (Lwa) at the time of manufacture for the conditions that are specified in "2000/14/EC." Your machine may have a different value.

#### **Dimensions**

(approximate)



#### **Tractor Dimensions**

		Х	L	LG	iP	XL Fine (	Grading
1	Track gauge	1890 mm	74.4 in	2160 mm	85 in	1890 mm	74.4 in
2	Width of tractor						
	With the following attachments:						
	Standard shoes without blade	2500 mm	98.4 in	3000 mm	118 in	2500 mm	98.4 in
	Narrow shoes without blade	2450 mm	96.5 in	2870 mm	113 in	2450 mm	96.5 in
	Standard shoes with VPAT blade fully angled	3015 mm	118.7 in	3768 mm	148.3 in	3015 mm	118.7 in
	Standard shoes with VPAT blade foldable	2545 mm	100 in	3000 mm	118 in	2545 mm	100 in
3	Machine height from tip of grouser:						
	With the following equipment:						
	Exhaust stack	2979 mm	117.3 in	3083 mm	121.4 in	3083 mm	121.4 in
	ROPS cab	3088 mm	121.57 in	3190 mm	125.6 in	3202 mm	126 in
	From ground face of shoe	394 mm	15.5 in	507 mm	20 in	507 mm	20 in
4	Length of track on ground	2611 mm	102.8 in	3113 mm	122.56 in	3206 mm	126 in
5	Length of basic tractor (with drawbar)	3805 mm	149.8 in	4146 mm	163.2 in	4400 mm	173 in
	With the following attachments, add to basic tractor length:						
	Ripper (with tip at ground line)	1026 mm	40.4 in	1026 mm	40.4 in	1026 mm	40.4 in
	PA55 winch	381 mm	15 in	381 mm	15 in	381 mm	15 in
	VPAT blades, straight	1343 mm	52.8 in	1705 mm	67.1 in	1705 mm	67.1 in
	VPAT blade, angled 25°	1965 mm	77.3 in	2487 mm	87.9 in	2487 mm	87.9 in
	SU blade	1417 mm	55.8 in	_	_	_	
6	Height over stack from tip of grouser	2979 mm	117.3 in	3083 mm	121.4 in	3093 mm	122 in
7	Height of grouser	66 mm	2.6 in	57 mm	2.2 in	57 mm	2.2 in
8	Ground clearance from ground face of shoe (per SAE J1234)	394 mm	15.5 in	507 mm	20.0 in	508 mm	20 in
9	Drawbar height (grouser tip to center of clevis)						
	From ground face of shoe	595 mm	22.2 in	710 mm	28 in	709 mm	28 in

#### **D6N Standard Equipment**

Standard equipment may vary. Consult your Cat dealer for details.

#### ELECTRICAL

Horn

Hour meter

Back-up alarm

12V converter, 10A

Diagnostic connector

950 CCA class 31 batteries

Integrated lights four (4) front

and two (2) rear

105 Amp HD brushless alternator (24 Volt)

24 Volt heavy duty electric starter

#### OPERATOR ENVIRONMENT

ROPS/FOPS cab

Integrated A/C with automatic

temperature control

Seat, air suspension, cloth for cab

76 mm (3 in) retractable seat belt

Adjustable armrests

Foot rests for slope work

Gen III five gauge instrument cluster with:

- Engine coolant temperature
- Transmission oil temperature
- Hydraulic oil temperature
- Fuel level
- Engine RPM display/gear display
- Operator profile
- Electronically programmable gear selector
- Electronic engine air cleaner service indicator
- Electronic water-in-fuel sensor service indicator

Electro-hydraulic implement control Electro-hydraulic tiller bar differential

steering control

Product Link ready

One (1) 12 volt power points

12V radio ready (plug and play)

Storage compartment

Cup holder (LH)

Coat hook

Rearview mirror

#### POWER TRAIN

C6.6 Cat ACERT diesel engine with aftertreatment, EPA/ARB Tier 4 Interim/EU Stage IIIB and Japan MLIT Step 4

certified; common rail fuel system,

ADEM A5 Electronic Control Module, and an air-to-air aftercooling; single poly-vee belt with auto belt tensioner

Glowplug starting aid

3000 m altitude (9,840 ft) operation

capability before derating

Engine driven viscous clutch fan

Aluminum bar plate cooling system

(radiator, power train, aftercooler)

Steel tube-fin differential steer oil cooler Air cleaner with integrated precleaner,

automatic dust ejector and under hood

air intake

Electric fuel lift pump with automatic

priming function

Two (2) fuel filters

Engine decelerating function (toggle switch

and pedal engine speed control)

Three (3) speed planetary, power-shift

transmission with torque converter

System MVP: multiple speed functionality providing 5 discrete ground speed selections

and electronic control enhancements for

the transmission/engine system

Controlled throttle shifting with automatic

load compensation

Automatic down-shift and kick-down

transmission control

Selectable auto-shift

(1F-2R, 2F-2R, selectable)

Steering system: differential steering with electro-hydraulic control tiller bar

#### UNDERCARRIAGE

SystemOne undercarriage for XL and

LGP undercarriages

Relieved tread idler

Lifetime lubricated track rollers

(7 XL and 8 LGP) and idler

Carrier roller

Replaceable sprocket rim segments

Tracks 40 section – 610 mm (24 in) Extreme

Service (ES) for XL

Tracks 46 section – 840 mm (33 in)

Moderate Service (MS) for LGP

Hydraulic track adjusters

Replaceable sprocket rim segments

#### **HYDRAULICS**

Three (3) valve-hydraulics for VPAT dozer Load sensing hydraulics

#### **FLUIDS**

Antifreeze coolant (-37° C/-34.6° F)

Extended life coolant

Cat HYDO Advanced 10 Hydraulic Fluid

#### OTHER STANDARD EQUIPMENT

C Frame, cylinders (VPAT) and lines

Bulldozer VPAT XL or LGP

Standard Package

Extended service intervals (500 hours engine,

1,000 hours power train)

Crankcase guard

Ecology drains (engine oil, engine coolant,

power train case, hydraulic)

Scheduled Oil Sampling ports

(engine, power train, hydraulics)

Centralized remote mounted pressure taps

for easy access and diagnostics

Implement oil filter

Front pull device

Hinged radiator louvered grill

Lockable engine enclosures

Rigid drawbar

Guard rear standard

Optional equipment may vary. Consult your Cat dealer for details.

#### FEATURE PACKAGES

Application Packages

Forestry Protection, XL Package Forestry Protection Package LGP Waste Handling Package XL for SystemOne and Heavy Duty U/C Waste Handling Package LGP for SystemOne and Heavy Duty U/C

Rear Control Packages

Ripper Ready Package Winch Ready Package Dual Control Package, VPAT Dual Control Package, SU

No Rear Attachment, VPAT

**Protection Packages** Cab, Protection Package Handle, No Sweeps

#### **POWER TRAIN**

Precleaner, Turbine with Screen Demand Fan, Manual Reversible Grid, Sandblast

#### **COOLING**

Radiator, Trash Resistant

#### UNDERCARRIAGE

#### **XL** Undercarriage

Undercarriage, SystemOne, XL Undercarriage, Heavy Duty, XL U/C HD High Double Flange, XL U/C Waste SystemOne, XL U/C Waste Heavy Duty, XL U/C Fine Grading SystemOne, XL U/C Fine Grading Heavy Duty, XL

#### LGP Undercarriage

Undercarriage, SystemOne, LGP Undercarriage, Heavy Duty, LGP U/C HD High Double Flange, LGP U/C Waste SystemOne, LGP U/C Waste Heavy Duty, LGP

#### Track Pairs, XL, SystemOne

Track, 560 mm (22 in), ES, XL Track, 610 mm (24 in), ES, XL Track, 610 mm (24 in), ES, Center Hole, XL Track, 610 mm (24 in), MS, Fine Grading Undercarriage

#### Track Pairs, XL, HD

Track, 600 mm (23.6 in), ES, XL, HD Track, 600 mm (23.6 in), ES Center Hole, XL, HD

Track, 600 mm (23.6 in), MS, XL, HD, Fine Grading Undercarriage

#### Track Pairs, LGP, SystemOne

Track, 840 mm (33 in), ES, LGP Track, 840 mm (33 in), MS, LGP Track, 860 mm (33.8 in), ES, LGP (ADSDN only)

#### Track Pairs, LGP, HD

Track, 840 mm (33 in), ES, LGP, HD Track, 840 mm (33 in), ES, Center Hole, LGP. HD

Track, 860 mm (33.8 in), ES, LGP, HD Track, 865 mm (34 in), Self Clean

#### TRACK GUIDING GUARDS **ARRANGEMENTS**

#### Track Guiding Guards, XL, SystemOne

Guard Guiding, Center Guard Guiding, Front and Rear Guard Guiding, Full

#### Track Guiding Guards, XL, HD

Guard Guiding Center, HD Guard Guiding, Front and Rear Guard Guiding, Full

#### Track Guiding Guards, LGP, SystemOne

Guard Guiding, Center Guard Guiding, Front and Rear Guard Guiding, Full

#### Track Guiding Guards, LGP, HD

Guard Guiding Center, HD Guard Guiding, Front and Rear

#### **HYDRAULICS**

Oil, Bio Hydr., Factory Filled

#### STARTERS, BATTERIES AND ALTERNATORS

Weather Packages and Batteries Cold Weather, 120V, Package Cold Weather, 240V, Package Battery, Heavy Duty Electrical Insulated Breather

#### **FLUIDS**

Antifreeze, -50° C (-58° F)

#### OPERATOR ENVIRONMENT

Seat, Heated Seat, Heated and Ventilated

#### TECHNOLOGY PRODUCTS

**Product Link Communications** Cat Product Link 321 - Satellite Cat Product Link 522 - Cellular No Product Link (For countries where the Product Link is not certified for use) AccuGrade Control ARO Installation, VPAT AccuGrade ARO, SU No AccuGrade Installation SU

(For SU machines not AccuGrade Ready) Machine Security Systems

Security System, Machine

#### **FUEL SYSTEMS**

Tank, Fuel

Maintenance Package/ Shaw Fast Fill System

#### **GUARDS**

Protection Packages

Guard, VPAT, Heavy Duty, Package Guard Package Standard, SU Guard Package Heavy Duty, SU

Rear Hydraulic Protections

Guard, Rear, Heavy Duty

Guard, Rear, Winch Ready and Drawbar

Guard, Vandalism, Rear Guard, Vandalism, Rear (HD)

Protection

Screen, Protective, Cab

#### OTHER ATTACHMENTS

Rear Hydraulics PTO Filter, Winch – Low PTO Filter, No Winch

#### **BLADES**

Bulldozer Package Bulldozer, SU XL, Package -Complete with Blade Included Bulldozer, VPAT XL, HD, Package Bulldozer, VPAT LGP, HD, Package

#### Blades

Blade XL, ARO, VPAT Blade LGP, ARO, VPAT Blade XL, ARO Foldable, VPAT Blade LGP, ARO Foldable, VPAT Blade XL, Landfill Blade LGP, Landfill

#### **GROUND ENGAGING TOOLS**

Ripper, Teeth Straight, Package Ripper, Teeth Curved, Package

PA56 Winch Package, Standard Speed PA56 Winch Package, Slow Speed Rear Box with Striker Bar

#### **ELECTRICAL**

Beacon, Rotating

Fairlead, 4 Rollers

#### FIELD INSTALLED ATTACHMENTS -

To order from Parts Distribution Radio, AM/FM CD Player Retrofit Kit Cloth Heated Fairlead, Lane 3 Only - Not Installed Fairlead, 3 Rollers

#### **D6N Track-Type Tractor**

For more complete information on Cat products, dealer services, and industry solutions, visit us on the web at **www.cat.com** 

© 2012 Caterpillar Inc. All rights reserved

Materials and specifications are subject to change without notice. Featured machines in photos may include additional equipment. See your Cat dealer for available options.

CAT, CATERPILLAR, SAFETY.CAT.COM, their respective logos, "Caterpillar Yellow" and the "Power Edge" trade dress, as well as corporate and product identity used herein, are trademarks of Caterpillar and may not be used without permission.

AEHQ6684 (03-2012)

